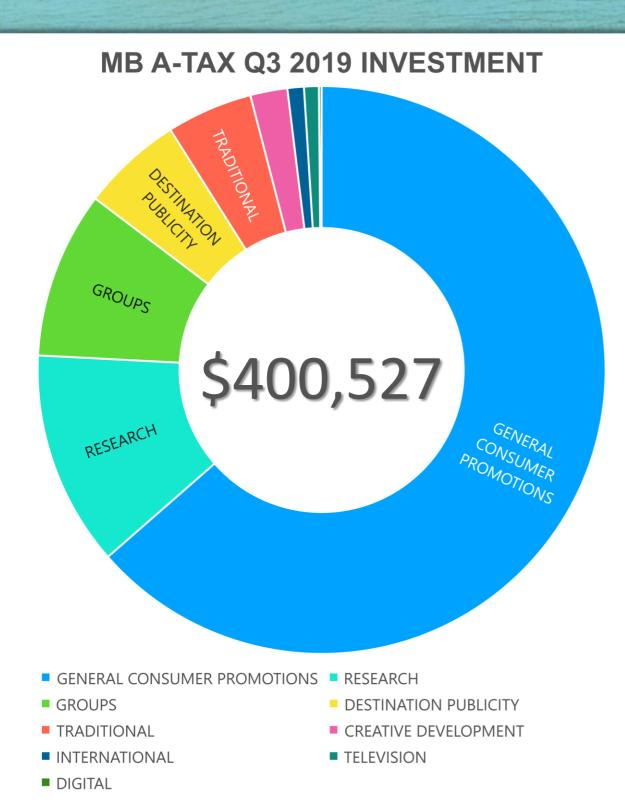


# QUARTERLY UPDATE TO CITY COUNCIL December 10, 2019

visit MYRTLE BEACH



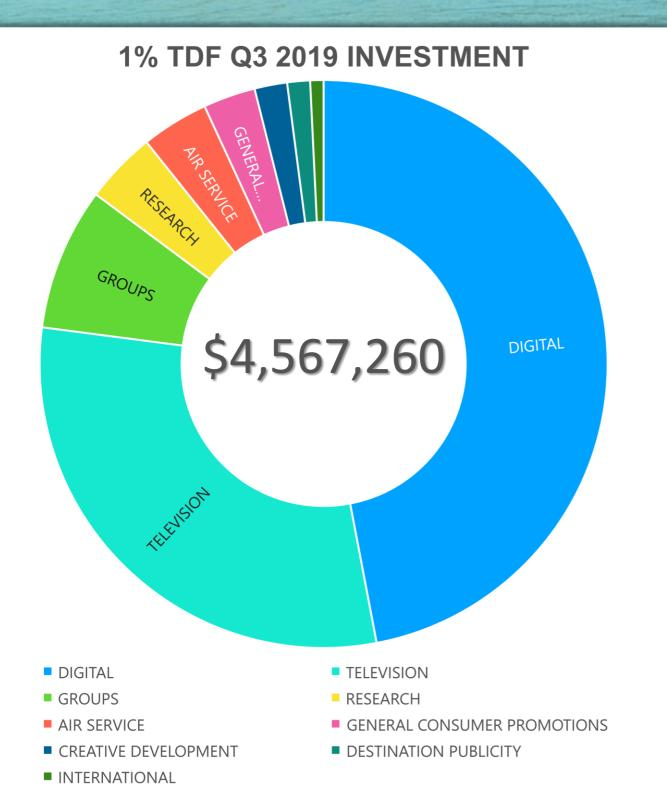
### 3<sup>rd</sup> QUARTER 2019 ACCOUNTABILITY – A-TAX



MARKETING ACTIVITY	INVESTED	%
GENERAL CONSUMER PROMOTIONS	\$254,583	64%
RESEARCH	\$49,084	12%
GROUPS	\$38,045	9%
DESTINATION PUBLICITY	\$22,998	6%
TRADITIONAL	\$19,623	5%
CREATIVE DEVELOPMENT	\$8,456	2%
INTERNATIONAL	\$3,752	1%
TELEVISION	\$3,366	1%
DIGITAL	\$619	0%



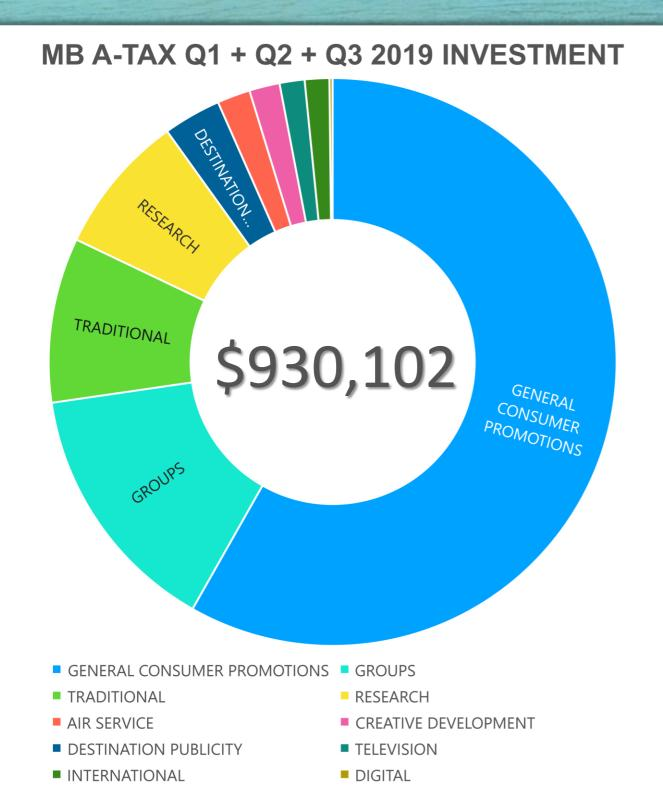
#### 3<sup>rd</sup> QUARTER 2019 ACCOUNTABILITY - TDF



MARKETING ACTIVITY	INVESTED	%
DIGITAL	\$2,145,617	47%
TELEVISION	\$1,371,848	30%
GROUPS	\$370,816	8%
RESEARCH	\$186,677	4%
AIR SERVICE	\$175,000	4%
GENERAL CONSUMER PROMOTIONS	\$135,751	3%
CREATIVE DEVELOPMENT	\$84,712	2%
DESTINATION PUBLICITY	\$59,289	1%
INTERNATIONAL	\$34,693	1%
TRADITIONAL	\$2,849	0%

#### MYRTLE BEACH

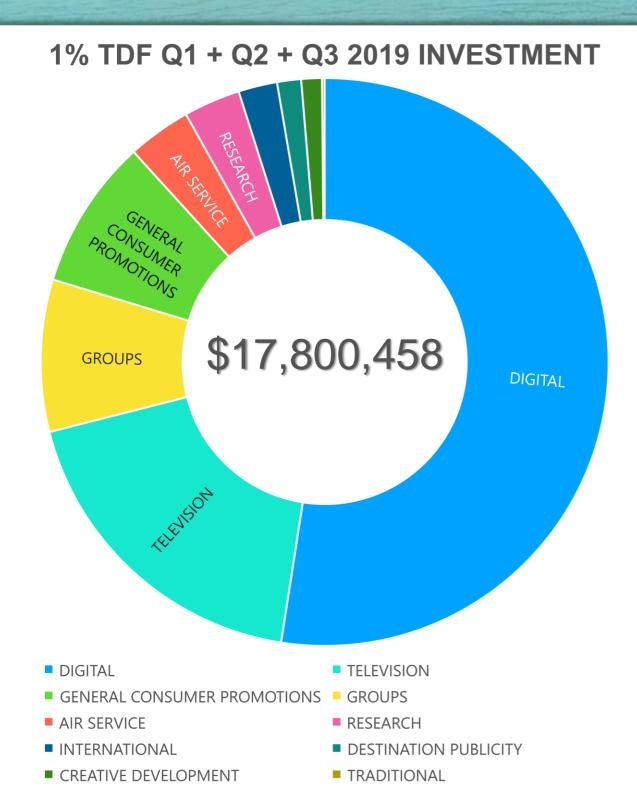
#### 1<sup>st</sup> + 2<sup>ND</sup> + 3<sup>rd</sup> QUARTERS ACCOUNTABILITY – A-TAX



MARKETING ACTIVITY	INVESTED	%
GENERAL CONSUMER PROMOTIONS	\$541,415	58%
GROUPS	\$134,778	14%
TRADITIONAL	\$87,325	9%
RESEARCH	\$74,456	8%
AIR SERVICE	\$17,500	2%
CREATIVE DEVELOPMENT	\$16,119	2%
DESTINATION PUBLICITY	\$30,611	3%
TELEVISION	\$13,219	1%
INTERNATIONAL	\$13,001	1%
DIGITAL	\$1,679	0%

MYRTLE BEACH

#### 1<sup>st</sup> + 2<sup>ND</sup> + 3<sup>rd</sup> QUARTERS ACCOUNTABILITY - TDF



MARKETING ACTIVITY	INVESTED	%
DIGITAL	\$9,389,110	53%
TELEVISION	\$3,325,521	19%
GENERAL CONSUMER PROMOTIONS	\$1,534,214	9%
GROUPS	\$1,549,786	9%
AIR SERVICE	\$647,500	4%
RESEARCH	\$577,712	3%
INTERNATIONAL	\$395,277	2%
DESTINATION PUBLICITY	\$244,594	1%
CREATIVE DEVELOPMENT	\$210,196	1%
TRADITIONAL	\$26,547	0%

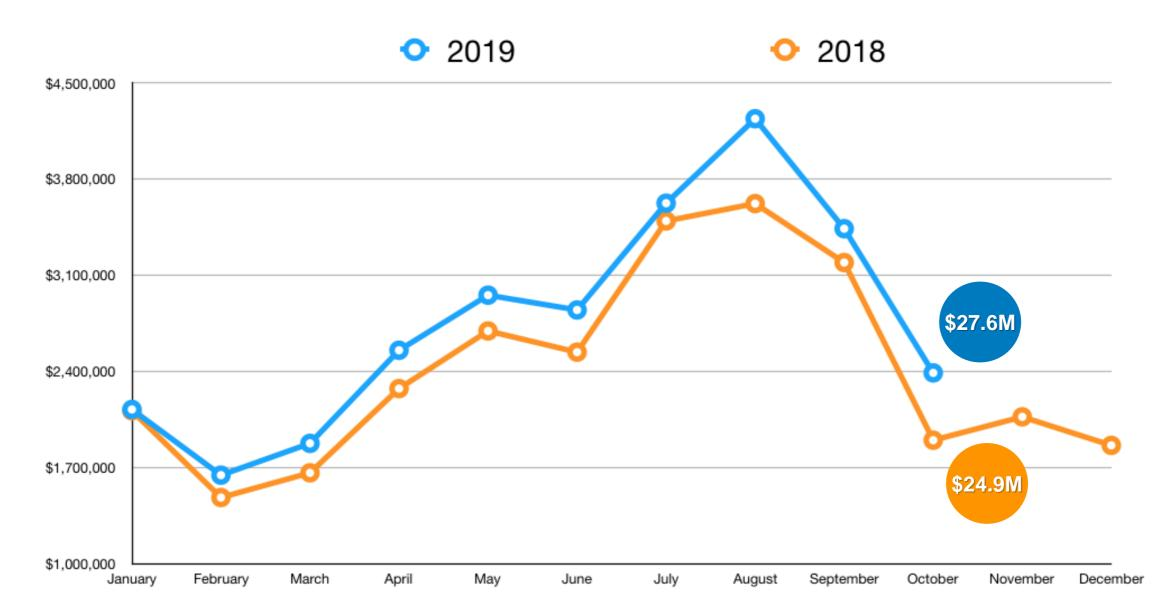
#### YTD 1% TDF COLLECTIONS

MYRTLE BEACH

• \$27.6 million collected thru October 2019, up 10.42%

## Monthly 1% Tourism Development Fee Collections - Year Over Year Comparison

October 2019





THANK YOU!

wisit MYRTLE BEACH